

# PATRIOTIC PORTABLE BADMINTON

### **INSTRUCTION MANUAL**



#### PLEASE KEEP THIS INSTRUCTION MANUAL FOR FUTURE REFERENCE

If you have any concerns with your product please visit our website <a href="www.escaladesports.com">www.escaladesports.com</a> for fastest service. Please have a copy of your receipt of purchase. For any technical support or warranty issues please contact Escalade Sports at 1-800-467-1421 or e-mail us at customerservice@escaladesports.com

### **Limited 90-Day Escalade Sports Warranty**

All Escalade Sports games have a limited 90-day from date of purchase warranty. This warrants the retail purchaser for any Escalade Sports game purchased to be free from any defect in materials and construction for 90 days from the date of purchase. The only exceptions to the warranty include main frames, tabletops, playing surfaces, batteries or tools. Damaged main frames, tabletops, playing surfaces need to be returned to the store as we are unable to replace these parts. Normal play wear and usage is not covered under the warranty, nor is wear or damage due to improper use of the Escalade Sports game. This will void any and all Escalade Sports warranties.

A PURCHASE RECEIPT (or other proof of purchase date) will be required before any warranty service is initiated. All requests for warranty service can be submitted by email, in writing or by contacting our Customer Service Department at: 1-800-467-1421 or email us at customerservice@escaladesports.com

IMPORTANT NOTICE! Please contact us before returning the product to the store.

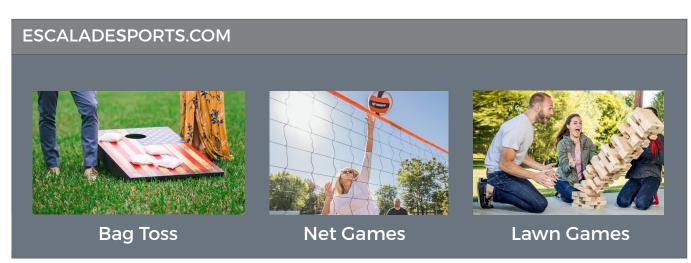
### **Warnings**



Not for use by children without adult supervision. This is not a child's toy. Adult supervision is required for children playing this game. Please read instructions carefully.

Be sure to check out all the exciting games Escalade Sports has to offer. Visit our web site at:






**Escalade Sports** 

Physical Location: Mailing Address: (Correspondence Only)

817 Maxwell Ave. PO Box 889

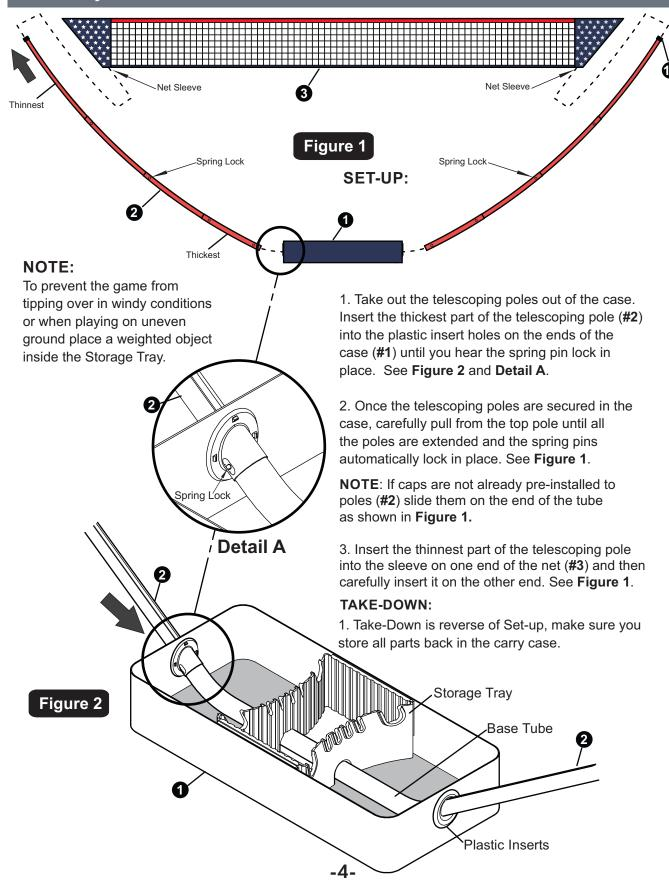
Evansville, IN 47711 Evansville, IN 47706

## **Parts List**



NOTE: Game can be played outdoors but must be stored indoors in a dry place.

### **Assembly Instructions**



### **Playing Instructions**

#### Where to play:

Badminton can be played on nearly any flat surface! Try it outdoors or indoors – as long as there is enough space and a flat surface such as concrete, bare ground or grass.

If desired, the court can be marked with cones, paint or chalk lines, or natural boundaries such as the edge of a driveway or a tree.

#### Badminton is easy to learn and fast paced!

The aim of badminton is to hit the birdie with your racket so that it passes over the net and lands inside your opponent's half of the court. Whenever you do this, you have won a rally; win enough rallies, and you win the match.

Your opponent has the same goal. He will try to reach the birdie and send it back into your half of the court. You can also win rallies from your opponent's mistakes: if he hits the birdie into or under the net, or out of court, then you win the rally.

If you think your opponent's shot is going to land out, then you should let it fall to the floor. If you hit the birdie instead, then the rally continues.

Once the birdie touches the ground, the rally is over. You must hit the birdie once only before it goes over the net (even in doubles).

#### Singles or Doubles:

You can have either two or four players on a badminton court: one player on each side, or a team of two players on each side. One-against-one is called singles; two-against-two is called doubles.

In doubles, either player can hit the birdie; you do not have to take it in turns. The only exceptions are the first two shots of the rally.

### Serving:

In badminton, the serve must be hit in an upwards direction, with an underarm hitting action. You are not allowed to play a "tennis style" serve.

You can have either two or four players on a badminton court: one player on each side, or a team of two players on each side. One-against-one is called singles; two-against-two is called doubles. The team or person winning the coin toss have the option of serving first, receiving the serve or choosing the court end. The team that serves first has only one service to start the game. When the game begins each team has two serves.

### **Storage and Care:**

Badminton is built to last! Durable construction and a convenient carry case make it easy to keep your game looking and playing great. After use, simply disassemble the net and telescoping poles and place all components back in the case. For best results, store the case indoors — away from extreme temperatures and moisture.